
PELLMEADOW OFFICE PARK



- ✓ Well-manicured gardens.
- ✓ 24-hour security,
- ✓ access control at entrances and electric fences.
- ✓ Proximity to major highways

















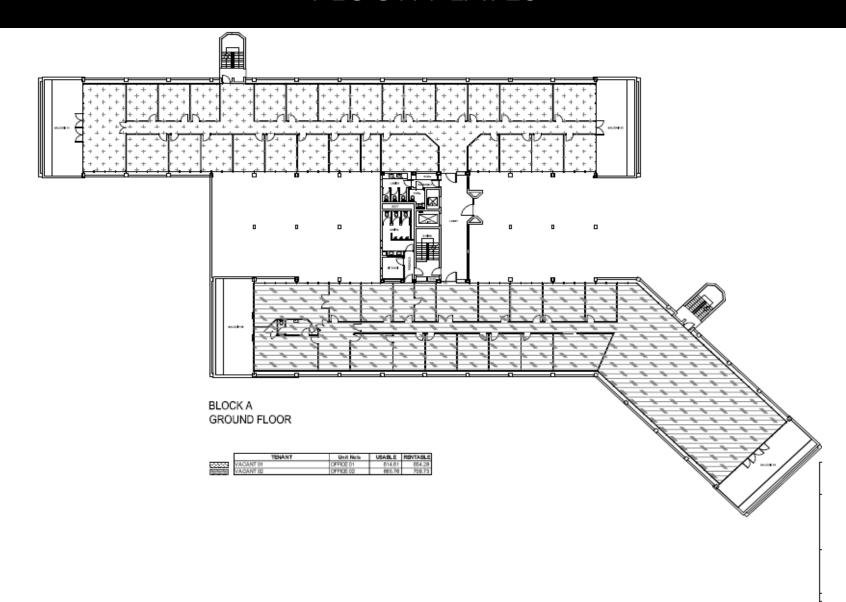




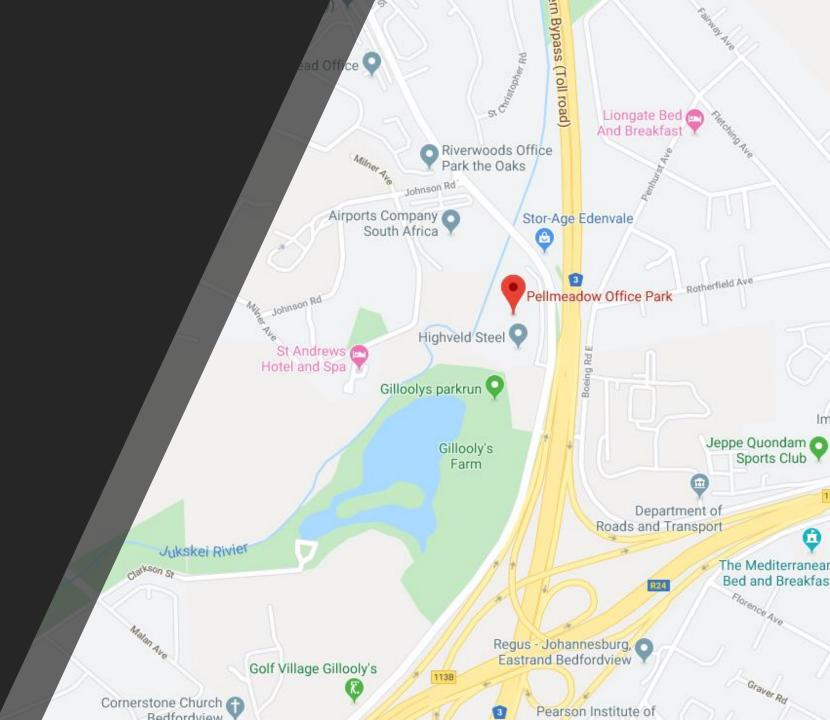




FLOOR PLATES



Locality Map Link



Leasing Terms



- ✓ Gross Rental: R110/m²
- √ 2 months Beneficial Occupation
- ✓ 2 month's rent free over 1st 24 months
- ✓ TI Allowance: 1.25 months/year

Terms above are based on a minimum of 1000m² and 5-year lease term

Available Vacancies

- ✓ 6820.91m²
- ✓ Block A Block C

